



SPECIFICATION

ZVB-NXXXXXXXX Page 1 of 2 April 16, 2020

Single & Multiple Zone Valve Box - NFPA

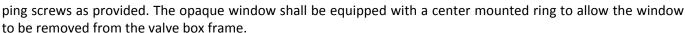
General Specifications:

Zone valve boxes shall be a Series 1.

Each zone valve box shall comply with NFPA® 99 and shall consist of the following components: A recessed steel valve box which can accommodate one to seven quarter turn isolation valves with tube extensions, an aluminum frame, and a snap-out removable opaque window. Gauges are optional.

The zone valve box shall be constructed of 18 gauge steel complete with a baked white enamel finish. The box shall be equipped with two adjustable steel brackets for the purpose of mounting the box to the structural support. The steel brackets shall accommodate various finished wall thicknesses between 3/8" [9.5 mm] and 1-3/16" [30 mm] and shall be field adjustable.

The frame assembly shall be constructed of anodized aluminum and shall be mounted to the back box assembly by standard tap-



Access to the zone shut-off valves shall be by merely pulling the ring assembly to remove the window from the frame. The window can be reinstalled without the use of tools only after the valve handles have been returned to the open position.

The window shall be marked to prohibit unauthorized persons from tampering with the valves with the following silk-screen caution:





The valve shall be 3 piece ball-type with a full port design. All valves shall be serviceable in the line, supplied clean and prepared for oxygen service. The valve shall have a bronze body and a blow-out proof stem. The valve ball shall be bronze chrome plated and the seats and packing shall be Reinforced Teflon (PTFE). The valve shall also have a continuous pressure of up to 600 psi and vacuum service to 29" Hg.

The valves shall be sized for 1/2" to 1-1/2" and operated by a lever-type handle requiring only a quarter turn from a fully open position to a fully closed position.

All valves shall be equipped with type "K" copper pipe extensions of sufficient length to protrude beyond the sides of the box.

Each valve shall be supplied with an identification bracket for the purpose of applying an approved medical gas identification label. A package of labels shall be supplied with each valve box assembly for application by the installer.





SPECIFICATION

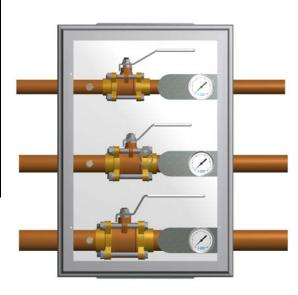
ZVB-NXXXXXXXPage 2 of 2
April 16, 2020

Technical Specifications:

3 Valve Box Shown

Zone Valve Box Dimensions	
Model	Dimension A
1 valve box	12"
2 valve box	12"
3 valve box	18"
4 valve box	24"
5 valve box	30"
6 valve box	36"
7 valve box	42"





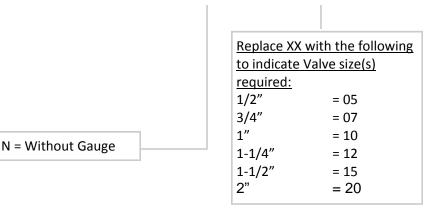


Note: All valves are full port.

The 1/2" to 1-1/2" valves in a multiple zone valve box will be in a 3-7/8" deep box.

Model Numbers

ZVB-NXXXXXXXXXXXXXX



Example: Triple box with Opaque Window, a 1/2", 3/4" and 1-1/4" valve, without gauge = ZVB-N050712

Gauge Available Separately: PM-GA2-XXX